COMPARED TO OUR REGION

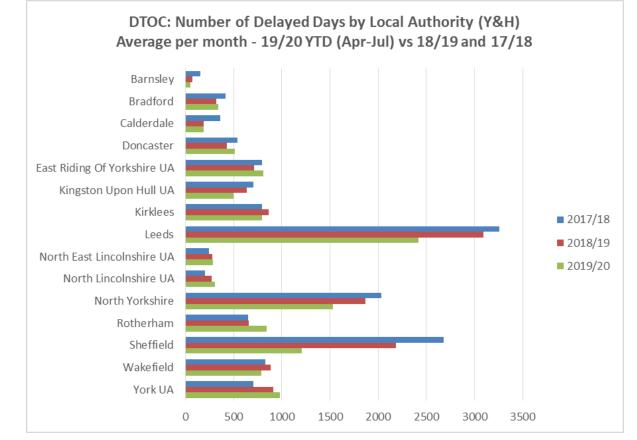
Q1 17/18

Q1 18/19

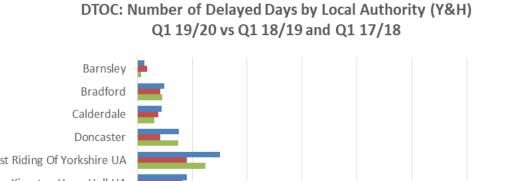
Q1 19/20

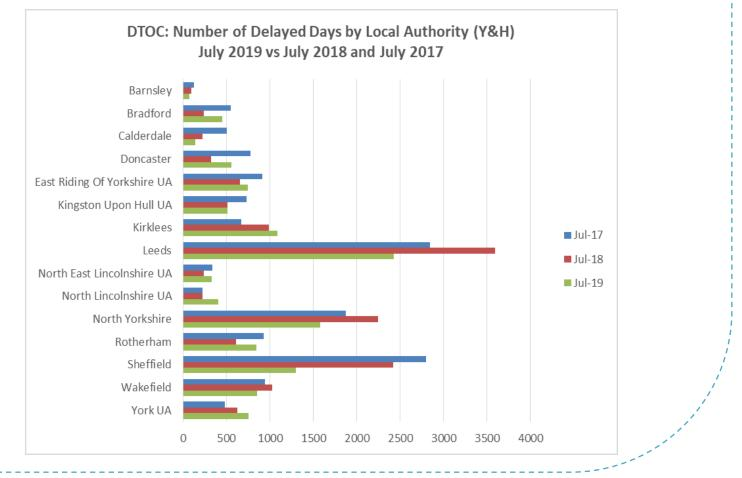
10000

12000



Sheffield's improved DTOC position between 2017/18, 2018/19 and to date for 2019/20 compared to other regional Local Authorities. Comparisons made over a year, a quarter and a month.





East Riding Of Yorkshire UA Kingston Upon Hull UA Kirklees Leeds North East Lincolnshire UA North Lincolnshire UA North Yorkshire Rotherham Sheffield Wakefield York UA


0

2000

4000

6000

8000



IMPROVEMENTS MADE IN SHEFFIELD

